

Cardale Door Range THE BEST OF BRITISH GARAGE DOORS



42

43

Welcome to Cardale Garage Doors

With a reputation built on reliability, safety and security, Cardale offers you the very latest in garage door technology.

Cardale is British owned and we have been manufacturing garage doors in the UK for over 50 years. We are sure you'll find exactly the right door for your home amongst Cardale's range - no one offers more choice!

The name Cardale represents the best, that's why our garage doors are chosen by some of the UK's leading residential housebuilders for superior quality and value.

Cardale.co.uk The Best of British Garage Doors







Contents

Let's start with...

Selecting the right opening	4-5
Safety and security	6-7
Automation	8
Energy efficiency	9
Steel colour options	11

Police Security Initiative

Secured by Design doors	12-13

Steel Up and Over Doors

White powder-coated steel	14-15
Coloured steel	16-17
Golden Oak steel	18-19
Rosewood steel	20-21

Steel Side Hinged Doors

Side hinged steel coloured	22-23
Side hinged DuoPort	24-25



Composite Up and Over Doors

GRP doors	26-27			
Insulated Sectional Doors				
Thermalift 70/45/20	28-33			
Wicket doors	34-35			
Colours	36			
Glazing	37			
Thermaglide 77/55	38-39			
Steel Roller Doors				
Steeline	40-41			
Side Doors				
Side entrance doors	42			

Let's finish with...

Glazing options

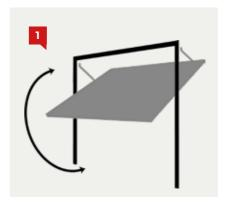
Handles and operators

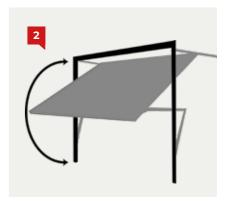




Selecting the right opening

There are a few factors to consider before finding the perfect door for your home or commercial building. To help you find the right type of garage door, consider the building and space you have to work with, including the ceiling height.

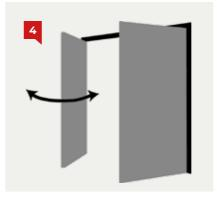






Manufacturing garage doors for over 50 years, Cardale has brought many innovations and firsts to the garage door industry:

- Cardale introduced the concept of the 'panel door', from which the majority of today's garage door designs are derived!
- Cardale designed the Bedford up and over door, the first to give the appearance of traditional side hinged doors
- Timber is at the very heart of Cardale and our reputation is unsurpassed for choice and quality, with levels of craftsmanship found nowhere else







Canopy Doors

Up and over canopy doors are the most popular style of lifting gear in the UK with a vast range of door styles to suit. Ideally matched to where there is limited headroom for

Retractable **Doors**

An alternative lifting gear for use with up and over doors. Horizontal tracks are attached to the top of the door frame to guide the door open, providing an exceptionally smooth opening and closing action.

Roller Doors

Roller doors travel vertically, forming a compact coil above the opening, meaning minimum space requirements both inside and out. Slimmed down versions requiring even less headroom are available for the Thermaglide range.

Side Hinged Doors

Popular 'traditional' operation and ideal if there are obstructions within the garage. Excellent security and very durable construction ensure long trouble-free service.

Sectional Doors

moving parts and push away joints to the panels make for finger safe

operation.



SAFETY

is our number one priority



Safety Sensor

Safety sensors are designed to prevent accidents.

When something stops the path, the door will automatically stop, and then reverse direction.

Alarms* add an extra layer of protection and operate much like window locks; if tampered with, they'll emit a loud alarm*.



Safety Performance

Cardale garage doors are fully compliant with legislation that ensures that the products meet a number of safety and performance factors. Safety devices such as anti-drop mechanisms and obstruction detection systems are just some of the features that are an integral part of our product range.



Safety Requirements

The safety of any automation system is only as good as its installation.

The UKCA mark confirms that the product meets all the safety requirements but the installation itself is covered under the 'Declaration of Incorporation'.

*Alarms available as optional extra.

SECURITY

Cardale security is undoubtedly
Best in Class





What makes Cardale most popular is our secure doors, offering you more protection and peace of mind.

ur garage doors are fully automated so there is no lock to pick or force! Rolling code technology in the control system ensures criminal 'code grabbing' is eliminated.

The Cardale garage door operator features an anti-thief 'backdrive' that gives further protection against unauthorised entry and an integral courtesy light illuminates the garage interior. Roller door emergency sensors with a 90 decibel alarm* and auto-positive locking with anti-lift geometry locking straps also make Cardale garage doors extremely secure.

The Cardale release system means the door can be opened (unlocked) and locked manually in any position. Your garage door is locked (closed) during a power failure as well providing optimal safety.



Cardale garage door self-locking motor provides homeowners with extra peace of mind

Garage door alarms* operate much like window locks; if they sense motion, they'll emit a loud alarm*.

Cardale garage door operators are equipped with reliable proven technology you can rely on. The self-locking motor ensures effective protection against break-ins.

*Alarms available as optional extra.



Secured by Design is Tested and Approved to Police and Insurance Standards

Cardale Secured by Design doors are certified to CS 5051 STS202 which is approved by ACPO, The Association Of Chief Police Officers.

Secured by Design doors are bespoke and made to order; see page 12 for our range of Secured by Design doors.



automation convenience at your fingertips



- The automatic obstruction detection ensures optimum protection, particularly useful for families with children
- The self-locking motor ensures effective protection against break-ins
- No additional locking mechanism is necessary for the Cardale Garage Door operators
- The Cardale emergency release system means the door can be opened (unlocked) and locked manually in any position. Your garage door is locked (closed) during a power failure as well, providing optimal safety
- Two-speed travel the start and end of the motor movement are softened to give a quiet opening and closing cycle, (avoiding noisy door slam)
- Cardale operators are compatible with a wide range of accessories, including light barriers and external keypads, and integrate with Cardale home automation products

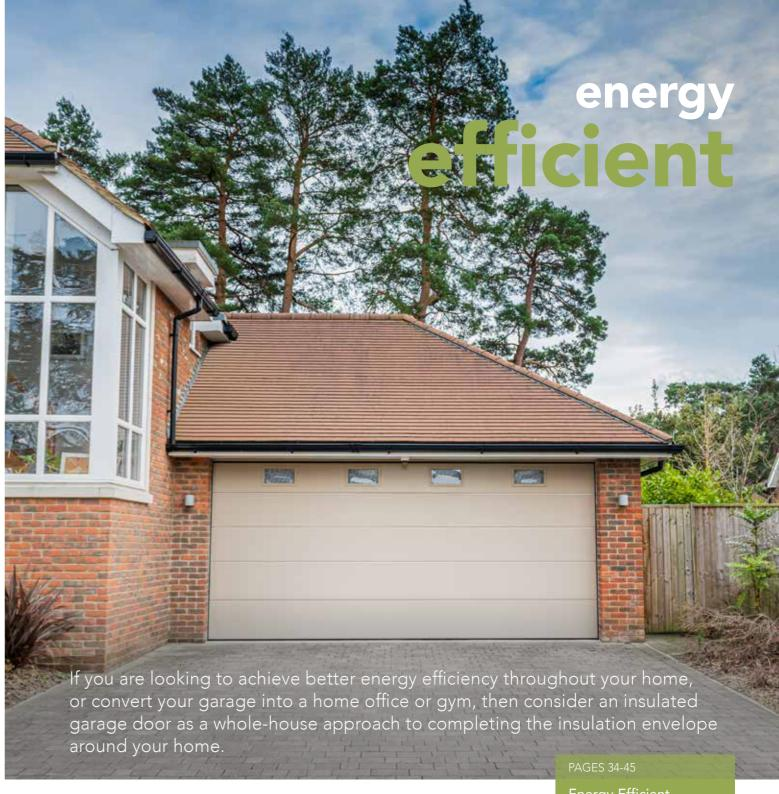
he Sectional Door operator system not only offers maximum convenience during operation, but also during installation. It is not fixed to the ceiling like conventional operators, but simply integrated into the side garage door track - either on the left or the right depending on the structural conditions. Therefore, no ceiling assembly is required and any installation problems are ruled out from the outset.

All structural components are preassembled in the factory and dimensionally accurate - simply insert them together. The wear-resistant, maintenance-free toothed belt lies well-protected in the garage door track, guaranteeing maximum operational reliability, long service life and quiet, smooth running.



- 1 Cardale DC650T Traction force 650N for doors up to 4300 wide x 2134 high (<90kg)
- 2 Cardale DC800T Traction force 800N, for doors up to 5000 x 2438 high (>90kg)
- **Vertiport**For sectional doors only up to 5500 x 3000 wide






Benefits of an Insulated Garage Door

- Cuts energy costs and saves you money by reducing thermal exchange in your home
- Reduces outdoor noise with the vibration absorbent insulation system
- Gives you that extra space by utilising your garage for a home office, workshop or gym.
- Improve the look and street appearance of your home with a stunning garage door and boost your home's resale value
- Reduces greenhouse gas emissions by lowering energy consumption

To see our full range of insulated garage doors please see pages 34-45.



more space

Valuable space is not taken up when you can park right up to your garage door, with Cardale roller doors and sectional doors.



e've designed our garage doors to be a highly flexible, secure and attractive choice for your home.

They're practical for when you have limited space, particularly if you need to park close to your garage.

Lightweight and easy to open, they slide up vertically without 'opening out' like an up and over door. This means that you save around 3 feet of clearance space compared with a standard garage door. They're also ideal if you have a wider vehicle, as they don't need a door frame.







more light

Don't be kept in the dark!

ardale lighting options will create more light inside of your garage space.

Lighting is fitted discreetly with your Cardale door operator and can be set to turn on and off automatically

according to when you use your garage door. Alternatively it can be left on as a security light outside and add additional lighting to your driveway or outside area.





more colour

Whether your home is modern or traditional, our steel door colour collection gives you the ability to create the right colour scheme for your garage door.

Essential Colours



3 of the best selling stunning textured steel finishes

Traffic White RAL 9016 RAL 9005

Anthracite Grey RAL 7016

Standard Colours



A choice of 10 stunning textured steel finishes available in our most popular standard colours. Also available in Golden Oak and Rosewood as shown on page 19.

Midnight Blue RAL 5011

Balmoral Green RAL 6005

Conker Monarch Brown RAL 3003 RAL 8017

Light Grey RAL 7035

Red

Elite Colours



A choice of 6 stunning colours in a textured steel finish available in a brand new exciting colour range for those who want something a little more special!

Clay Brown RAL 8003 Oxford Blue RAL 5013

Cream

RAL 9001

Cherry

Slate Grev RAL 7015

Fir Green RAL 6009



Signature Range We offer RAL colour options, that are not part of our Standard or Elite colour ranges. Price on application

Notes on Colour: Door guides and boxes are available in colours matching the door curtain, except laminate door colours, (supplied in white).

Coloured guide rails are supplied as standard, however, they may not match the lath colour. The manufacturing process for the lath profile results in a textured finish, whilst all other coloured items (guides, bottom laths, optional fascias and vision panels) are supplied in a satin finish, so cannot be guaranteed to match exactly. Over time some scuffing may occur on the front and rear surfaces of doors as a result of their normal operation. Accuracy of colours shown is limited by printing process. Please note that the colour of the bottom lath may vary slightly from the rest of the door.

Secured By Design Doors by Cardale





Bedford | Chartwell Green

Essential Colours



3 of the best selling stunning textured steel finishes

Standard Colours



A choice of 10 stunning textured steel finishes available in our most popular standard colours. Also available in Golden Oak and Rosewood as shown on page 19.

Elite Colours



A choice of 6 stunning colours in a textured steel finish for those who want something a little more special!



Midnight

RAL 5011

Blue









Police Officers.

other RAL colour.

Signature Range

Secured by Design is tested

and approved to police and

approved by ACPO, The Association Of Chief

Secured by Design doors are bespoke and

made to order, and are available in a range of Standard and Elite colours as well as any

Cardale Secured by Design doors are certificated to CS 5051 STS202 which is

insurance standards

We offer RAL colour options, that are not part of our Standard or Elite colour ranges. Price on application

Green RAL 6005









Balmoral



Conker

Brown









Cream RAL 9001

Advantages at a glance

- Spring-assisted retractable action for smooth running
- Door slides up and over into the garage, providing safe and very reliable operation
- Factory fitted steel frames as standard, 70mm wide
- All up and over garage doors are supplied with our black 'D' handle.

Cardale Secured by Design up and over garage doors can only be supplied in a pre-hung factory finished steel fixing frame, which makes installation simple and eliminates the need for a timber frame which can warp or rot over time.







Bedford | Signal Grey

Europa II | Clay Brown

Gemini | Midnight Blue

Security

is at the forefront of our designs





To meet the exacting standards we have increased the number of door braces at the rear of the door.



Heavy duty springs

Multi springing ensures smooth operation of the reinforced door.



Secure locking brackets

Three-point solid bar locking fully supported across the width of the door.



Inside locking handle

The reinforced locking barrel includes a key for locking and unlocking from the inside of your garage. The door is fully operational from both inside and outside of your garage.

White Powder Coated Steel Doors by Cardale



Cardale corrosion-resistant garage doors, manufactured in Britain from premium-grade galvanised steel and finished in white primer for easy finishing to the colour of your choice.

- 1 A wide range of popular designs at a low cost
- Unique deep pressed panels giving a high level of panel detail
- Multi-stage anti-corrosion treatment
- 4 Special steel bracing to reinforce the panel without adding excessive weight
- 5 Choice of canopy or retractable lifting gear for effortless operation



Berkeley Vertical | White Powder Coated



Olympian | White Powder Coated



Europa II | White Powder Coated



Powder Coated Steel Doors are all galvanised steel and polyester powder coated in White, Black or Grey as standard.



Gatcombe | White Powder Coated



Gemini | White Powder Coated



Bedford | White Powder Coated



Haven | White Powder Coated



Vogue II | White Powder Coated



Sheraton | White Powder Coated



Sheraton Glazed | White Powder Coated



Georgian | White Powder Coated

Black Cardale handle fitted on each door unless otherwise specified.

Side hinged doors

Cardale pre-finished garage doors are also available as side hinged doors. For full details see pages

Steel Coloured Doors

by Cardale



Cardale corrosion-resistant fully finished garage doors, manufactured in Britain from premium-grade galvanised steel. Finished in an incredibly durable finish, they are available in any Standard or Elite colour of your choice.

- Frame can be matched to the colour of the door, or supplied white as standard
- Unique deep pressed panels giving a high level of panel detail
- Multi-stage anti-corrosion treatment
- Special steel bracing to reinforce the panel without adding excessive
- 5 Choice of canopy or retractable lifting gear for effortless operation

Signature Range

Bedford | Anthracite Grey

Essential Colours

3 of the best selling stunning textured steel finishes

Traffic White RAL 9016

Midnight

RAL 5011

Black

Balmoral



We offer RAL colour options, that are not part of our Standard or Elite colour ranges. Price on application

Standard Colours

A choice of 10 stunning textured steel finishes available in our most popular standard colours. Also available in Golden Oak and Rosewood as shown on page 19.

RAL 6005





Monarch

Conker

Brown

RAL 8017

Elite Colours

A choice of 6 stunning colours in a textured steel finish for those who want something a little more special!











RAL 9001



Sheraton Glazed | Traffic White



Cardale up and over doors are bespoke and made to order

SIDE HINGED DOORS

Cardale fully finished garage doors are also available as side hinged. Please see page 22-23.


Cardale garage door handle is fitted



Haven | Cream



Vogue II | Traffic White



Gemini | Chartwell Green



Sheraton | Balmoral Green



Olympian | Oxford Blue



Georgian | Signal Grey



Gatcombe | Agate Grey



Europa II | Monarch Red



Berkeley Vertical | Balmoral Green

Golden Oak Finished Steel Doors by Cardale



Berkeley Vertical

Cardale corrosion-resistant garage doors are manufactured in Britain from premium-grade galvanised steel and finished in Golden Oak smooth woodgrain effect. They make an excellent match to the popular woodgrain PVCu door and window finishes.


- 1 White rear door finish
- 2 Unique deep pressed panels giving a high level of panel detail
- Multi-stage anti-corrosion treatment
- 4 Special steel bracing to reinforce the panel without adding excessive weight
- 5 Choice of canopy or retractable lifting gear for effortless operation



Sheraton



Sheraton Glazed



Factory finished steel fixing frame

Cardale up and over garage doors are supplied with an optional pre-hung factory finished steel fixing frame, which makes installation simple and eliminates the need for a timber frame. Open for infill doors have a maximum infill weight of 7kg/m². The Golden Oak chassis frame is RAL8003, a perfect match for the Golden Oak door finish.

Black Cardale handle fitted on each door unless otherwise specified.

Cardale Golden Oak finished garage doors are also available as side hinged doors. For full details see pages 22-23.



Haven



Europa II



Vogue II





Bedford

at a glance

Representing the Best of British garage doors with instant kerb appeal with added safety, security and durability.





Bespoke

Golden Oak doors are bespoke and made to order



Fully Automated

Remote control available on fully retractable doors



Premium Finish

Premium-grade galvanised steel in woodgrain effect Golden Oak

Rosewood Finished Steel Doors by Cardale



Bedford

Cardale corrosion-resistant garage doors are manufactured in Britain from premium-grade galvanised steel and finished in Rosewood smooth woodgrain effect. They make an excellent match to the popular woodgrain PVCu door and window finishes.

- 1 White rear door finish
- Unique deep pressed panels giving a high level of panel detail
- Multi-stage anti-corrosion treatment
- 4 Special steel bracing to reinforce the panel without adding
- 5 Choice of canopy or retractable lifting gear for effortless operation



Gemini



Vogue II



Factory finished steel fixing frame

Cardale up and over garage doors are supplied with an optional pre-hung factory finished steel fixing frame, which makes installation simple and eliminates the need for a timber frame. Open for Infill doors have a maximum infill weight of 7kg/m². Chassis frame comes in RAL 3353.

Black Cardale handle fitted on each door unless otherwise specified

Cardale Rosewood finished garage doors are also available as side hinged doors. For full details see pages 22-23.



Gatcombe





Berkeley Vertical



Sheraton

Europa II



Sheraton Glazed

glance

Representing the Best of British garage doors with instant kerb appeal with added safety, security and durability.





Bespoke

Rosewood doors are bespoke and made to order



Fully Automated

Remote control available on fully retractable doors



Premium Finish

Premium-grade galvanised steel in woodgrain effect Rosewood

Side Hinged Steel Coloured Doors by Cardale



Georgian | Fir Green

Essential Colours

3 of the best selling stunning textured steel finishes

Standard Colours

A choice of 10 stunning textured steel finishes available in our most popular standard colours. Also available in Golden Oak and Rosewood as shown on page 19.

Elite Colours

A choice of 6 stunning colours in a textured steel finish for those who want something a little more special!

Traffic White RAL 9016

Midnight

RAL 5011

Blue

Black RAL 9005

Balmoral

RAL 6005







choice.

Signature Range

Conker

Brown

RAL 8017

for added security

Cardale corrosion-resistant side hinged garage doors are manufactured in Britain from premium-grade galvanised steel. Finished in an incredibly durable finish, they are available in any Standard or Elite colour of your

Centre overlap to help prevent forced

Four pairs of dog bolt security hinges

High security Euro profile mortice lock

Twin shoot bolts top and bottom

Stays to prevent the door opening

All side hinged doors are supplied complete with a 50mm frame

further than 110 degrees

entry and reduce draughts

We offer RAL colour options, that are not part of our Standard or Elite colour ranges. Price on

Light Grey **RAL 7035**









Monarch



Cream RAL 9001

Glazing Options

The following Cardale side hinged doors are available with your choice of glazing options: Bedford*, Georgian, Senator, Sheraton II.

*Bedford comes with Stippled as standard.













Berkeley Horizontal | Chartwell Green



Gemini | Oxford Blue



Berkeley Vertical | Conker Brown



Bedford | Cream



Hardware Options

and Brushed Silver

Lever Handles available in Black





Gatcombe | Signal Grey



Vogue II | Anthracite Grey



Haven | White



Sheraton | Agate Grey

DuoPort Insulated Side Hinged Doors

In addition to providing high insulation values, the Cardale DuoPort side hinged doors offer you the possibility to use your garage as a utility room, for leisure time or hobbies.

You can choose whether to open both door leaves or only the active leaf, depending on your particular requirements. The use of high-quality and durable materials, top-quality processing and a wide variety of additional fittings give your garage a classic appearance in keeping with the style of your house and your personal taste.



Horizontal Rib



Georgian Panelled



Large Rib



Flush



Our DuoPort side hinged garage doors are available in Woodgrain White, Smooth White and a collection of rustic wood effects.

For further individualisation, you can choose from 14 top-coated, attractively priced Super-Colour colours as well as any other RAL colour.







Super-Colour colours





Quartz Grey Basalt Grey Dark Grey

RAL 7012







Window

Grey RAL 7040



Aluminium

Anthracite





Stone Grey



Aluminium

Sepia Brown

RAL 8014

Grey





Golden Oak Dark Oak

Rustic Wood effects





Night Oak

GRP Doors

A luxury range of low-maintenance GRP garage doors exclusively available from Cardale. With the same strength to weight ratio as steel, this composite material is incredibly robust and is used in the yachting industry due to its durability against the ravaging effects of corrosive weather.

Available in low maintenance Glasswhite or Glasswood incredibly lifelike timber grain effect wood tones, these doors are virtually maintenance free.



Hambledon II Glasswood | Light Oak



Lyndhurst Glasswood | Woodgrain Red



Nelson Glasswood | Golden Brown



Kingston | Teak



Lyndhurst Glazed Glasswood | Honey Beech



Sutherland Glasswhite | Gloss Magnolia

Virginia Glasswood | Bleached Oak



Winchester Glasswood | Bleached Oak



Chelsea Glasswhite | Gloss Magnolia



Georgian II Glasswhite | Gloss White

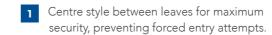
GRP Side Hinged and Side Doors

The Cardale range of GRP side hinged garage doors combine all the advantages and practicality of GRP with the convenience of a tried and tested form of operation.

GRP side hinged doors are handmade to order and are manufactured and finished to a very high specification.

Our side hinged garage doors have GRP panels built onto individual steel frames preventing any distortion and have an additional flow coat applied to the back of every door for improved aesthetic appearance. Side hinged garage doors are manufactured with equal sized leaves and open outwards to maximise available clear space inside the garage.

As standard the right hand leaf (viewed externally) opens first; left hand leaf opening is available on request.



- 2 Weather seals between frame and leaves for draught reduction.
- 3 Heavy duty steel hinges for maximum security and reliable operation.
- Euro dead locking latch and black lever handles inside and out - as standard.



Virginia Glasswood | Bleached Oak



Georgian II Glasswhite | Gloss White





Lyndhurst Glasswood | Honey Beech



Virginia Side | Teak

Also available in any RAL colour, price on application.

Cardale GRP Colour Range



Gloss Magnolia





Dark Oak



Light Oak

Red Mahogany











Magnolia



26 | CARDALE GARAGE DOOR RANGE CARDALE GARAGE DOOR RANGE | 27









innovation & technology

Cardale insulated sectional steel doors are comprised of individual sections connected together by hinges.

The door opens vertically into the garage and with no 'kick out' as it moves, providing you with up to three feet of increased drive length compared to up and over garage doors.

Sectional doors are also very attractive in design - high quality materials, incorporating the latest innovations in manufacturing technology together with a wide choice of options give your garage an individual look.





Bespoke

Thermalift insulated doors are bespoke and made to order



Fully Automated

Remote control available



Premium Finish

Premium-grade galvanised steel in a range of stunning colours







Georgian Panelled | Thermalift20/45



Flush | Thermalift20/45/70



Panelled Glazed | Thermalift45



Large Rib | Thermalift20/45/70

*see website for full T&C

Horizontal Rib | Thermalift20/45





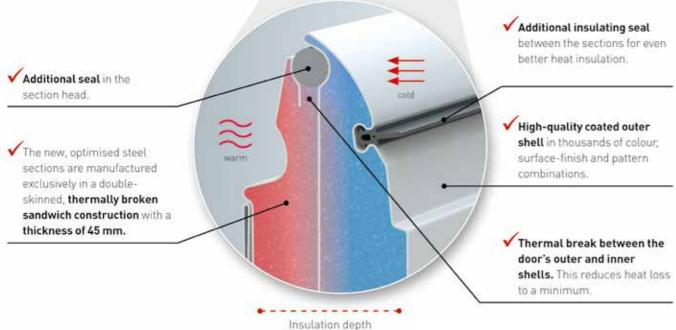
MADE IN



THERMALIFT 45

NEW: Exceptionally good heat insulation thanks to the thermal break







INTERNAL VALUES

What's behind the Evo Thermalift 45

New: harmonious look for the inside door surface A highlight of the Evolution premium door is the

harmonious appearance of the inside of the door. The surface here is in Traffic white (similar to RAL 9016). In addition to the profiles or section end caps in RAL 9016, the outer colour of the door is also no longer visible on the inside as the door rolls up or down.

New: thermal barrier

The exclusive thermally broken sections, with PUR rigid polyurethane foam core and additional seals between the sections, deliver even greater heat insulation.

New: variable floor profile

The new floor profile on the bottom edge of the garage door compensates for minor floor unevenness of up to 10 mm, and long holes ensure high flexibility during installation.

Great flexibility: optional spring technology

The Evolution premium door can be optionally equipped with multiple tension spring assemblies or torsion springs. The vertical tension springs require a smaller installation depth (in combination with a low header) and open up new possibilities when space is limited. On larger sizes, the door is equipped with torsion springs either front or back.









Flexible side mounting

1. Interference-protected deflection pulley

The steel cables run vertically into the angular frame on interference-protected deflection pulleys mounted on ball bearings with U-shaped caster holders. This reduces the height requirement compared to the front-mounted torsion spring.

Together with the new steel cable holder, the newly designed cable mount with integrated door guide keeps the steel cables running smoothly in the angular frame without them touching the sections.

3. Integrated belt fastening

The newly designed moulded end piece contains an integrated fastener for the NovoPort® belt. The maintenance-free belt is fastened securely in the holder.

4. Multiple extension spring assemblies

The extension spring garage doors are equipped with sturdy multiple extension spring assemblies. The springs are adjusted at the top end of the assembly. The vertical extension springs require less installation depth and open up new possibilities when space is confined.

5. NovoPort® - unique and flexible


The NovoPort® operator system not only offers maximum convenience during operation, but also during installation. After all, the motor is not fixed to the ceiling like conventional operators, but simply integrated into the side garage door track either on the left or the right depending on the structural conditions. Therefore no ceiling assembly is required.

6. Anti-pinch inside and out

The special design of the sections and hinges prevents pinching on the door leaf from the outset.

7. Interference protection and cables channelled down the inside

The angular frames make it almost impossible to reach between the door leaf and the frame. Suspension cables arranged inside minimize the risk of injury and guarantee maximum operational reliability.











Automatic Safety Features

afety always comes first and the intelligent wireless system is constantly monitoring safety. The bottom edge of the door has an optical sensor inside the rubber bottom seal. The sensor instantly stops and reverses the door a short distance when an obstruction compresses the seal.

As part of the safety standard, all doors over 20kg are also protected by a safety brake that activates and stops the door should the motor brake fail for complete peace of mind.

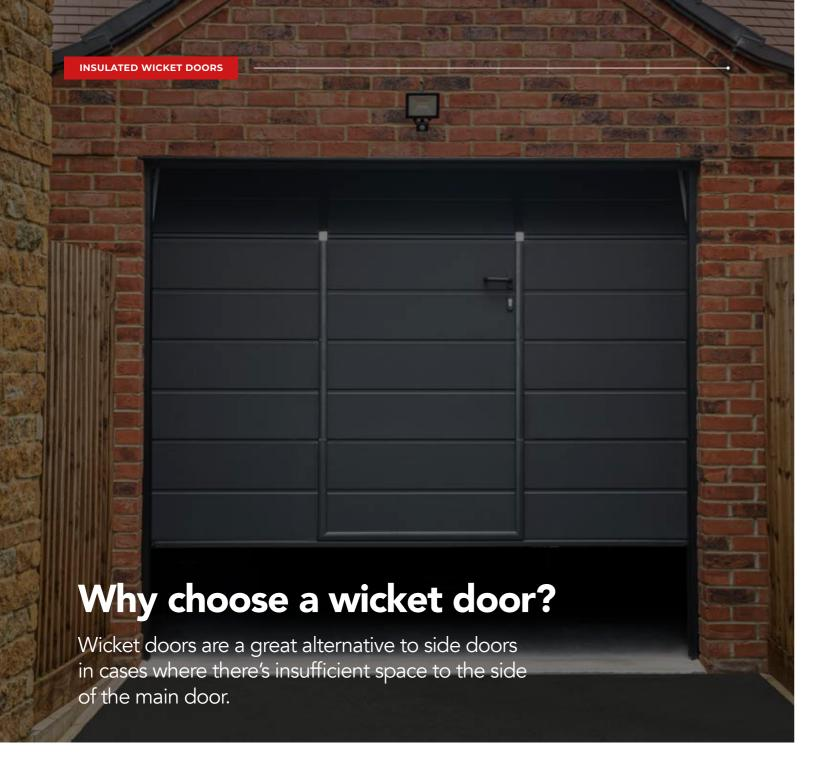
Need more from your garage door?

Sound & Heat Insulation

Innovative technology in thermal and noise insulation

nsulated door leaf is made from double-skinned, hot galvanized steel sections with CFC-Free PUR rigid foam core, which provides top sound-proofing and excellent heat insulation, keeping the cold out and the warmth in.







Wicket doors are standard doors that are integrated into the main door leaf.

The purpose is to allow quick and easy access without having to open and close the main door.

This also helps you manage security and privacy better as the main door will remain closed when not in use.















Insulated Wicket Doors

NOW USING THE **NEW EVO THERMALIFT** TECHNOLOGY







Horizontal Rib | iso 45

Large Rib | iso 45

Horizontal Rib Glazed | iso 45

Wicket doors are available for all iso 45 sectional garage doors up to a width of 5m. They offer a practical passage width of 80cm and provide perfect heat insulation due to the double-skinned insulation






Flush | iso 45

Panelled Glazed | iso 45







INSULATED SECTIONAL DOORS







get Colour

Our Thermalift sectional garage doors are available on request in a subtly grained Woodgrain wood structure or an elegant smooth surface, which simply repels dust and moisture.

For further individualisation, you can choose from 11 top-coated, attractively priced Super-Colour colours and nearly all RAL colours (Thermalift45).



Smooth depending on pattern



Our Thermalift sectional garage doors are available with six different weatherresistant, top-coated film laminates in

authentic, rustic wood effects with a

smooth surface.

Super-Colour colours



Quartz Grey Basalt Grey Dark Grey

RAL 7012



Light Grey





Aluminium





RAL 7030



Aluminium



RAL 9005

Grey RAL 7040

RAL 7015

Golden Oak







Dark Oak

SMOOTH









Winchester

SMOOTH

Composite





Night Oak

In addition to the large rib pattern, you can now also order all the wood effects in the flush and some in the panel pattern (not Winchester or Night Oak).

NEW Structural Surfaces

Rustic Wood effects →



Satin Black Composite





dirt retention and exceptional weather resistance.

wave structure with a striking and expressive light and shade effect.





In addition to the existing Satin Grey, our Thermalift 45 sectional garage doors are now available in three more decorative, top-coated satin matte structural surfaces with reduced

Exclusively for the flush pattern for Thermalift 45 sectional garage doors, our popular industrial door profiled finish Microline (Flush) is available in Satin Grey and Satin White. This is a modern, profiled





Similar to

RAL 8014















NEW Microline Pattern (Flush)

Dark Grey

Composite

RAI 9006

Cardale offers a range of window designs suited to 'flush' style doors. For a full range of sectional door glazing options, please see page 48.



To get lots of natural light, you can turn practically one whole garage door into a window with a horizontal light strip. Light strips are available on the top 3 sections only, not in the bottom section.



Create an individual eyecatching element with vertically arranged portholes, each in a highquality stainless steel frame.



Square windows can be ordered as an option, in any arrangement which suits your taste, each in a high-quality cast aluminium frame.


Glazing Options

Our attractive glazing options not only make a feature of your garage, but also let the light in, especially appealing if you use your garage as a storage room or workshop. All Cardale glazing panels are manufactured out of weather-resistant acrylic glass or impact-resistant polycarbonate and stand out due to their high transparency. Furthermore, being double-glazed panes, they have excellent heat insulating properties - just like our insulated sectional garage doors.











Plain Clear | Frosted

Square Clear | Frosted

Diamond Clear | Frosted

Square Leaded Clear Frosted

Diamond Leaded Clear Frosted

Sunrise Patterns

The 'sunrise' pattern can be modified to suit different width garages up to 5.5metres wide.











Cardale Aluminium Insulated Roller Garage Doors

THERMAGLIDE® 77

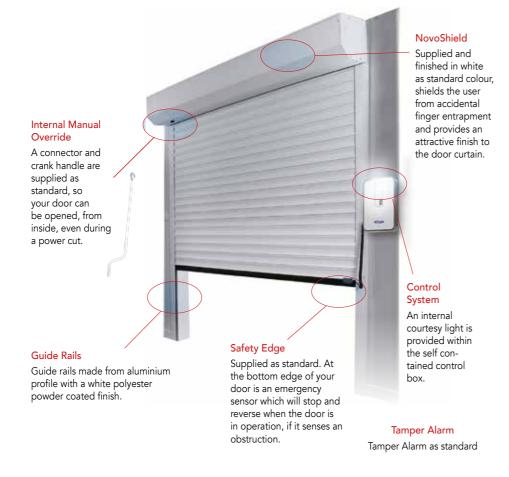
hermaglide takes the concept of the roller garage door to a new level. It out-performs the ordinary garage door for ease of use, insulation, finishes, safety and security and all doors are manufactured under strict and controlled guidelines.

Practical high performance

Remote control makes operation effortless. The door is practical too - vertical travel allows 'park right up' convenience inside and out and provides maximum drive through width and height for MPVs and 4x4s, gaining up to 150mm in width when replacing a conventional door and frame. It also allows the door to fit garage openings of all shapes and sizes.

THERMAGLIDE 55

Where headroom is especially tight, the Thermaglide 55 has all the features of Thermaglide 77 but requires only 205mm of headroom and is available up to 2.8 metres wide and 2.4 metres high.



- Vertically opening doors
- Fits garage openings of all shapes and sizes, even arched openings
- Made in compliance with ISO 9001 quality standard
- Helps insulate garage against heat loss and noise
- Remote control electric operation available
- For greater security the door has fully enclosed side runners, a unique 'AutoLock' self locking feature and is fully automated with no exterior lock to pick or force
- Rolling code technology helps prevent criminal 'code grabbing'
- Optional emergency opening system
- Hard wired and wireless safety systems are available


The ultimate choice

The clean lines of the Thermaglide roller door are attractive in any setting

The colourful choice of finishes can provide either an accent or a complement to existing finishes.

Polyester Finish

Our best-selling stunning textured steel finishes



Textured Finish



A choice of 2 stunning colours in a textured steel finish available in a brand new exciting colour range for those who want something a little more special!



High Grade Woodgrain Laminate Finishes

All colour samples depicted in this brochure are as close to the original manufacturer's colours as possible Garage doors supplied may vary in colour from the brochure representation.







Cardale Security Best in Class

The combination of side runners and auto-positive locking with anti-lift geometry locking straps makes Thermaglide® extremely secure.

Cardale Steeline Roller Doors

Simple, clean lines and an excellent colour choice are just part of the appeal of the Steeline door



Manual and **Automatic**

Doors are designed for manual and automatic operation - Easyglide spring assisted operation ensures all doors are easy to operate by hand.



Remote **Control**

The Steeline Slimdrive remote control openers make automation easy.



More Space on your Drive

Vertical travel gives 'park right up' convenience.

MADE IN BRITAIN

THE BEST OF BRITISH GARAGE DOORS



Secure and Durable

The unique broad profile horizontal ribbed design is inherently very strong and very secure. Key operated twin locking bars secure the door in the closed position



High Grade Foil Finishes

Available with high performance Plastisol coating or a high grade foil finish to the front face of the door and a grey powdercoat to the







Twin Locking Bars for added security

A colour to suit every home!

With our Steeline Plastisol colour collection, you can choose from a wide range of popular colours to match your own personal taste and preferences.



Navy Blue

Steeline Foil Finishes

Juniper Green

Burgundy



Heritage Green

bespoke



Steeline **Doors are** and made to order



As the curtain rolls neatly up behind your garage lintel there are no tracks inside your garage providing you with additional space.

Enhanced Security

→ Highly pickresistant steel lock barrel mechanism as standard on each Steeline door.



Cardale Side Doors

These doors are popular as a side entrance to your garage


They are pre-framed and come complete with a Euro profile night latch and deadlock and four anti-drop anchored bolt hinges per door leaf. Doors open outwards only, with the lock on the right when viewed from the outside.

Cardale side doors are available in the following finishes to match the door ranges: Painted, Golden Oak, Rosewood.

Left-hand opening available as an option



Glazing options



Plain Black



Square Lattice



Stippled



Diamond Leaded



Transparent



Queen Anne Lattice



Bedford doors only available with Black or Stippled glazing

Selected Cardale garage door designs are available with glazing, with a range of attractive designs to blend with your house windows and doors. If the door does not have glazing in its standard design, the window panels will be fitted to the top design detail. Window surrounds on the Bedford doors are available in white or black only

Glazing for Cardale up and over and side hinged doors is available in plain black, translucent or transparent finishes and in a range of lattice and feature styles.

The feature designs are hand laid using coloured films and antiqued lead.

Transparent or clear windows are see-through and allow light into the garage. Translucent windows have a stippled effect which allows light into the garage but are not see-through. Plain black windows are decorative only and don't allow any light into the garage.

Glazed windows are constructed from shatter-resistant polycarbonate with a stippled, translucent anti-reflective finish.

MAKE THE RIGHT FIRST IMPRESSION WITH CARDALE MAXIMISE YOUR KERB APPEAL



Frames

Up and over doors are available with the option of a frame and it is a recommended choice for a high quality installation. Single doors (up to 2438mm/8'0" wide) are supplied pre-framed and double doors (over 2438mm/8'0" wide) are supplied with the frame as a knock down kit for assembly when the door is installed.



Handles

Cardale handles are fitted in the bottom third of the door, depending on the door style. Steel up and over doors are fitted with handles which do not have a backing plate.



Command Transmitter

- Up to two applications possible
- Modern, compact design
- LED built-in light

Each Cardale operator is supplied with two transmitters



4-Point Locking

Cardale up and over garage doors are available with the Cardale 4-point locking system as an optional extra, offering even greater levels of security.





To find your local stockist visit

www.cardale.com
T 0800 533 5700



